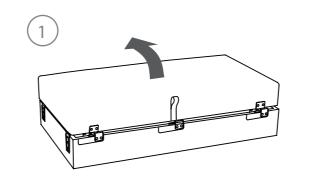
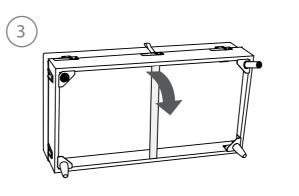
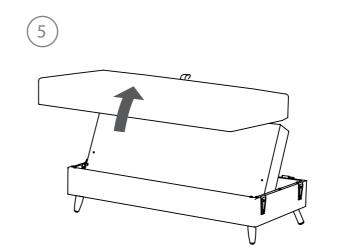
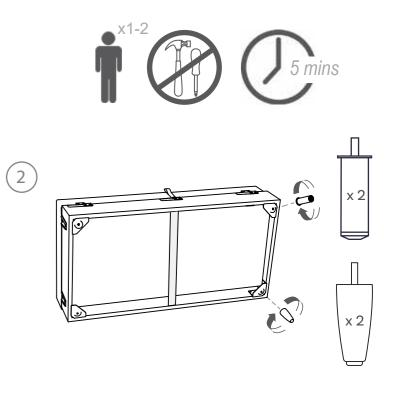
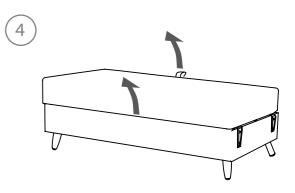
Model 08

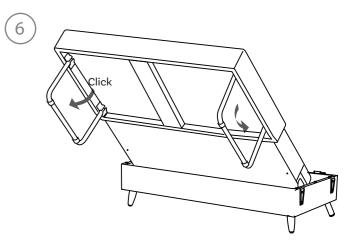




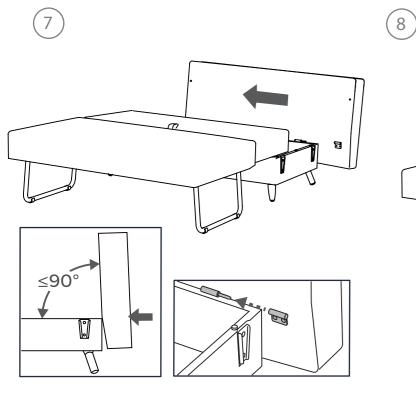


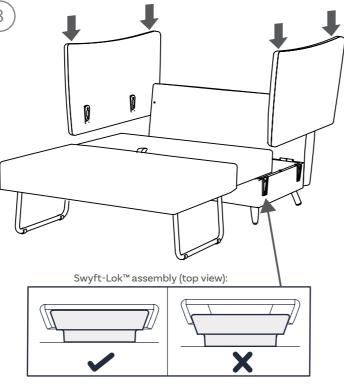


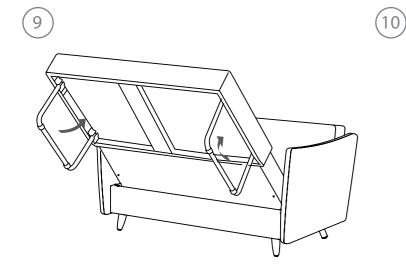


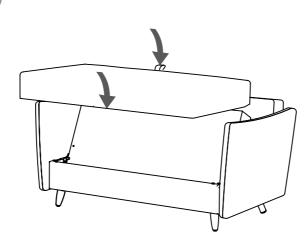


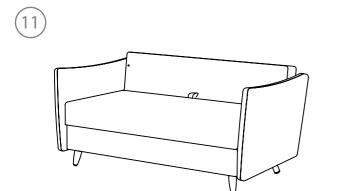
Turning the Model 08 into a bed










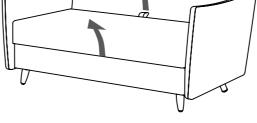




(12)

(1)


(3)



Click

Scan here for assembly video or visit: swyfthome.com/pages/assembly





> Ensure legs are tightly screwed into position.
> Check legs intermittently to ensure a consistently tight fit.

> Check legs intermittently to ensure a consistently tight fit.
> Ensure Swyft-Loks are engaged tightly.
> Push down firmly on top of arms (above where Swyft-Loks are located) to ensure a tight connection.
Repeat intermittently to ensure a consistently tight fit.
> Once assembled, do not lift from arms or back. Please dismantle prior to lifting.
> For advice repearing fabric care places visit.

For advice regarding fabric care please visit: swyfthome.com/pages/assembly

